LIGHT LABORATORY INC. 8165 E Kaiser Blvd. Anaheim, CA 92808 p. 714.282.2270 f. 714.676.5558



Report No: L051503001

Report Prepared For:USTE, dba Vista Professional Outdoor Lighting1625 Surveyor Ave., Simi Valley CA 93063

Model Number: 3107-X-13-W-VNS

Test: Electrical and Photometric tests

Standards Used: Appropriate part or all test guidelines were used for test performed: *IESNA LM79: 2008* Approved Methods for Electrical and Photometric Measurements of Solid-State Lighting Products *ANSI NEMA ANSLG C78.377: 2008* Specification of the Chromaticity of Solid State Lighting Products *ANSI C82.77:2002:* Harmonic Emission Limits-Related Quality Requirements for Lighting Equipment

Description of Sample: Client submitted the sample. Catalog number is 3107-X-15-W-VNS. Received in working and undamaged condition. No modifications were necessary.

Testing Condition: Fixture is tested with no special conditions.

Sample Arrival Date:	5/15/15		
Date of Tests:	5/18/15	-	5/28/15

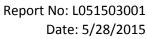
Seasoning of Sample: No seasoning was performed in accordance with IESNA LM-79.

Equipment List

_ • •			
Equipment Used	Model No	Stock No	Calibration Due Date
Chroma Programmable AC Source	61604	PS-AC02	
Yokogawa Digital Power Meter	WT210	MT-EL06-S1	11/10/15
Xitron Power Analysis System	2503AH	MT-EL01	10/20/15
BK Precision DC Power Supply	1747	PSDC-04	01/08/16
Fluke Digital Thermometer	52k/J	MT-TP02-GC	01/05/16
LLI Type C Goniophotometer System	RMG-C-MKII	CD-LL04-GC	
LLI 2M Sphere	2MR97	CD-SN03-S2	
LLI Spectroradiometer	SPR-3000	MT-SC01-S2	Before Use

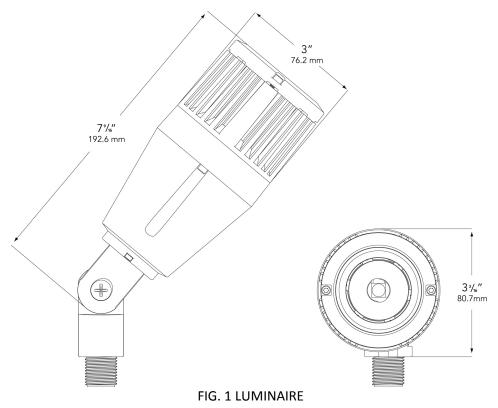
*All Results in accordance to IESNA LM-79-2008: Approved Method for the Electrical and Photometric Testing of Solid-State Lighting.

LIGHT LABORATORY INC. 8165 E Kaiser Blvd. Anaheim, CA 92808 p. 714.282.2270 f. 714.676.5558



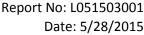


Test Summary	
	LIGTE, dhe Miste Dreferezionel Outdeen Liebting
Manufacturer:	USTE, dba Vista Professional Outdoor Lighting
Model Number:	3107-X-13-W-VNS
Driver Model Number:	N/A
Total Lumens:	269.18
Input Voltage (VAC/60Hz):	12.00
Input Current (Amp):	1.11
Input Power (W):	9.91
Input Power Factor:	0.74
Current ATHD @ 12V(%):	78%
Current ATHD @ 277V(%):	N/A
Efficacy:	27
Color Rendering Index (CRI):	83
Correlated Color Temperature (K):	3073
Chromaticity Coordinate x:	0.4324
Chromaticity Coordinate y:	0.4034
Ambient Temperature (°C):	25.0
Stabilization Time (Hours):	1:15
Total Operating Time (Hours):	2:10
Off State Power(W):	0.00

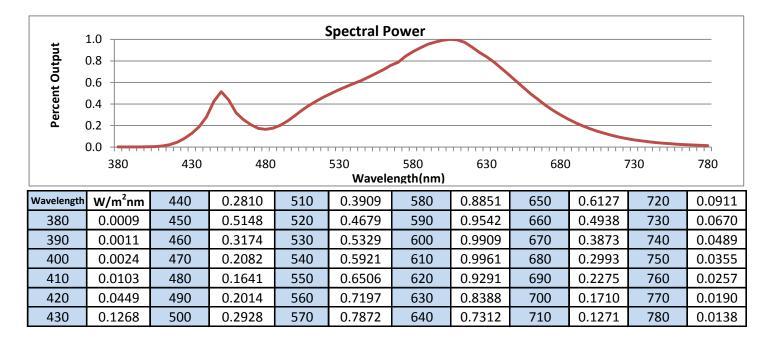


*All Results in accordance to IESNA LM-79-2008: Approved Method for the Electrical and Photometric Testing of Solid-State Lighting.

LIGHT LABORATORY INC. 8165 E Kaiser Blvd. Anaheim, CA 92808 p. 714.282.2270 f. 714.676.5558

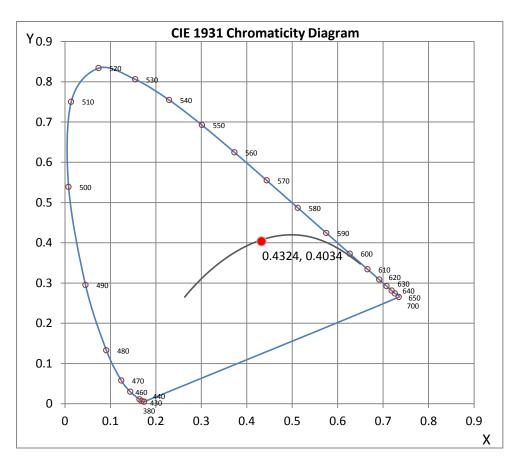







CRI & CCT

х	0.4324		
У	0.4034		
u'	0.2479		
v'	0.5204		
CRI	82.80		
ССТ	3073		
Duv	0.00037		
R Values			
R1	81.31		
R2	89.20		
R3	95.62		
R4	81.77		
R5	80.66		
R6	85.74		
R7	85.21		
R8	62.92		
R9	13.22		
R10	74.40		
R11	80.37		
R12	67.54		
R13	82.92		
R14	97.19		



*All Results in accordance to IESNA LM-79-2008: Approved Method for the Electrical and Photometric Testing of Solid-State Lighting.





Test Methods

Photometric Measurements - Goniophotometer

A Custom Light Laboratory Type C Rotating Mirror Goniophotometer was used to measure candelas(intensity) at each angle of distribution as defined by IESNA for the appropriate fixture type.

Ambient temperature is set to 25°C and is measured from the center of the fixture, within 1ft from the outside of the fixture. Temperature is maintained at 25°C throughout the testing process and the sample is stabilized for at least 30mins and longer as necessary for the sample to achieve stabilization.

Electrical measurements are measured using the listed equipment.

Spectral Measurements - Integrating Sphere

A Sensing Spectroradiometer SPR-3000, in conjunction with Light Laboratory 2 meter integrating sphere was used to measure chromaticity coordinates, correlated color temperature(CCT) and the color rendering index(CRI) for each sample.

Ambient temperature is set to 25°C and is measured from the center of the fixture, within 1ft from the outside of the fixture. Temperature is maintained at 25°C throughout the testing process and the sample is stabilized for at least 30mins and longer as necessary for the sample to achieve stabilization.

Electrical measurements are measured using the listed equipment.

Disclaimers:

This report must not be used by the customer to claim product certification, approval or endorsement by NVLAP, NIST or any agency of Federal Government.

Report Prepared by :

Keyur Patel

Test Report Released by:

UME

Jeff Ahn Engineering Manager

Test Report Reviewed by:

enella

Steve Kang Quality Assurance

*Attached are photometric data reports. Total number of pages: 8

LIGHT LABORATORY INC. 8165 E. Kaiser Blvd. Anaheim, CA 92808 p. 714.282.2270 f. 714.676.5558

Photometric Test Report

IES FLOOD REPORT PHOTOMETRIC FILENAME : L051503001.IES

DESCRIPTIVE INFORMATION (From Photometric File)

IESNA:LM-63-2002 [TEST] L051503001 [TESTLAB] LIGHT LABORATORY, INC. [ISSUEDATE] 5/28/2015 [MANUFAC] USTE, DBA VISTA PROFESSIONAL OUTDOOR LIGHTING [LUMCAT] 3107-X-13-W-VNS [LUMINAIRE] 6"DIA. X 2-3/4"H. LED ACCENT [MORE] CLEAR LENS [LAMPPOSITION] 0,0 [LAMPCAT] N/A [OTHER] INDICATING THE CANDELA VALUES ARE ABSOLUTE AND [MORE] SHOULD NOT BE FACTORED FOR DIFFERENT LAMP RATINGS. [INPUT] 12VAC, 9.91W [TEST PROCEDURE] IESNA:LM-79-08

Note: Candela values converted from Type-C to Type-B

CHARACTERISTICS

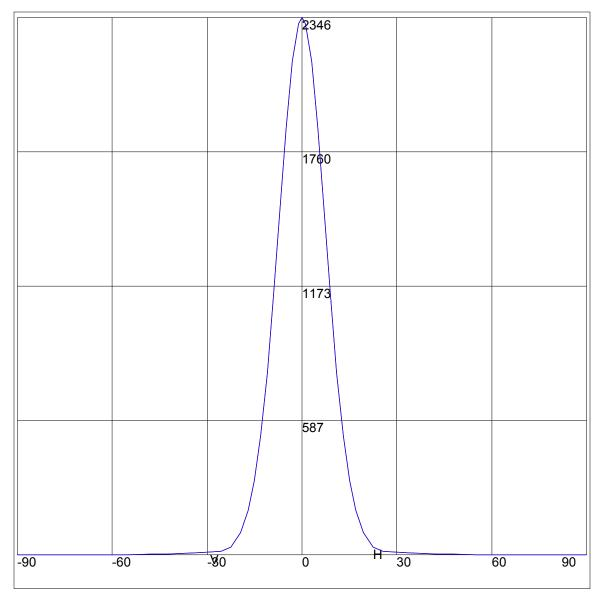
IES FLOOD REPORT PHOTOMETRIC FILENAME : L051503001.IES

AXIAL CANDELA

DEG.	HOR.	DEG.	VERT.
$\begin{array}{c} 90\\ 85\\ 75\\ 65\\ 55\\ 42.5\\ 37.5\\ 329\\ 25.5\\ 29.5\\ 17\\ 15\\ 13\\ 19\\ 7\\ 5\\ 3\\ 1\\ 0\\ -1\\ 3\\ 5\\ -7\\ 9\\ -11\\ -13\\ -15\\ -25.5\\ -29\\ -33\\ .55\\ -55\\ -65\\ -75\\ -85\\ -90 \end{array}$	$egin{array}{cccccccccccccccccccccccccccccccccccc$	$\begin{array}{c} 90\\ 85\\ 75\\ 65\\ 55\\ 47.5\\ 42.5\\ 37.5\\ 29\\ 25.5\\ 17\\ 15\\ 13\\ 19\\ 7\\ 5\\ 3\\ 1\\ 0\\ -1\\ -3\\ -5\\ -7\\ -9\\ -11\\ -13\\ -15\\ -22.5\\ -25\\ -29\\ -33\\ -37.5\\ -47.5\\ -55\\ -65\\ -75\\ -85\\ -90 \end{array}$	$egin{array}{c} 0 \\ 0 \\ 0 \\ 1 \\ 3 \\ 4 \\ 6 \\ 9 \\ 12 \\ 17 \\ 36 \\ 97 \\ 196 \\ 324 \\ 517 \\ 796 \\ 1142 \\ 1505 \\ 1859 \\ 2157 \\ 2318 \\ 2346 \\ 2318 \\ 2157 \\ 1859 \\ 1505 \\ 1142 \\ 796 \\ 517 \\ 324 \\ 196 \\ 97 \\ 36 \\ 17 \\ 12 \\ 9 \\ 6 \\ 4 \\ 3 \\ 1 \\ 0 \\ 0 \\ 0 \\ 0 \\ 0 \\ 0 \\ 0 \\ 0 \\ 0$

IES FLOOD REPORT PHOTOMETRIC FILENAME : L051503001.IES

AXIAL CANDELA DISPLAY



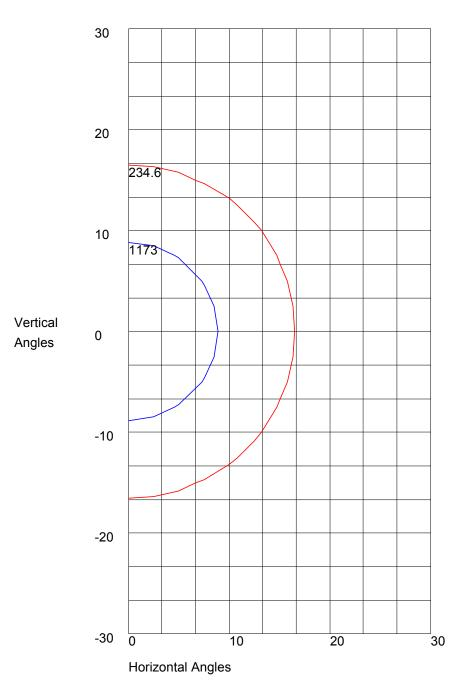
Maximum Candela = 2346 Located At Horizontal Angle = 0, Vertical Angle = 0

H - Horizontal Axial Candela

V - Vertical Axial Candela

IES FLOOD REPORT PHOTOMETRIC FILENAME : L051503001.IES

ISOCANDELA CURVES



Maximum Candela = 2346 Located At Horizontal Angle = 0, Vertical Angle = 0 50% Maximum Candela = 1173 10% Maximum Candela = 234.6

Photometric Toolbox Professional Edition - Copyright 2002-2011 by Lighting Analysts, Inc. Calculations based on published IES Methods and recommendations, values rounded for display purposes. Results derived from content of manufacturers photometric file.