

Report No: L051503004
Date: 5/20/2015

NVLAP LAB CODE 200927-0

Report No: L051503004

Report Prepared For: USTE, dba Vista Professional Outdoor Lighting

1625 Surveyor Ave., Simi Valley CA 93063

Model Number: 3107-X-13-W-WF

**Test:** Electrical and Photometric tests

**Standards Used:** Appropriate part or all test guidelines were used for test performed: *IESNA LM79: 2008* Approved Methods for Electrical and Photometric Measurements of Solid-State Lighting Products *ANSI NEMA ANSLG C78.377: 2008* Specification of the Chromaticity of Solid State Lighting Products *ANSI C82.77:2002:* Harmonic Emission Limits-Related Quality Requirements for Lighting Equipment

Description of Sample: Client submitted the sample. Catalog number is 3107-X-15-W-WF. Received in working

and undamaged condition. No modifications were necessary.

**Testing Condition:** Fixture is tested with no special conditions.

Sample Arrival Date: 5/15/15

**Date of Tests:** 5/19/15 - 5/20/15

**Seasoning of Sample:** No seasoning was performed in accordance with IESNA LM-79.

## **Equipment List**

Equipment Used	Model No	Stock No	Calibration Due Date
Chroma Programmable AC Source	61604	PS-AC02	
Yokogawa Digital Power Meter	WT210	MT-EL06-S1	11/10/15
Xitron Power Analysis System	2503AH	MT-EL01	10/20/15
BK Precision DC Power Supply	1747	PSDC-04	01/08/16
Fluke Digital Thermometer	52k/J	MT-TP02-GC	01/05/16
LLI Type C Goniophotometer System	RMG-C-MKII	CD-LL04-GC	
LLI 2M Sphere	2MR97	CD-SN03-S2	
LLI Spectroradiometer	SPR-3000	MT-SC01-S2	Before Use

<sup>\*</sup>All Results in accordance to IESNA LM-79-2008: Approved Method for the Electrical and Photometric Testing of Solid-State Lighting.



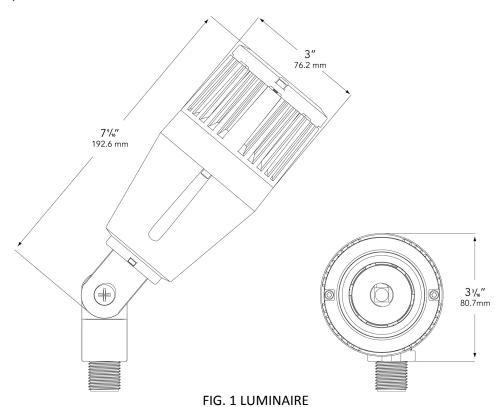
8165 E Kaiser Blvd. Anaheim, CA 92808

p. 714.282.2270 f. 714.676.5558 Date: 5/20/2015

NVLAP LAB CODE 200927-0

Report No: L051503004

Test Summary	
Manufacturer:	USTE, dba Vista Professional Outdoor I
Model Number:	3107-X-13-W-WF
<b>Driver Model Number:</b>	N/A
Total Lumens:	685.78
Input Voltage (VAC/60Hz):	12.00
Input Current (Amp):	1.06
Input Power (W):	9.59
Input Power Factor:	0.76
Current ATHD @ 120V(%):	66%
Current ATHD @ 277V(%):	N/A
Efficacy:	71
Color Rendering Index (CRI):	82
Correlated Color Temperature (K):	3058
<b>Chromaticity Coordinate x:</b>	0.4353
Chromaticity Coordinate y:	0.4077
Ambient Temperature (°C):	25.0
Stabilization Time (Hours):	1:00
<b>Total Operating Time (Hours):</b>	2:00
Off State Power(W):	0.00

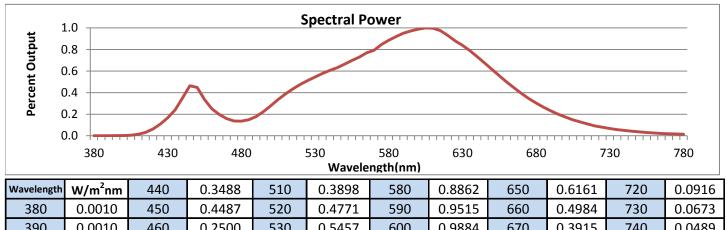


<sup>\*</sup>All Results in accordance to IESNA LM-79-2008: Approved Method for the Electrical and Photometric Testing of Solid-State Lighting.



8165 E Kaiser Blvd. Anaheim, CA 92808 p. 714.282.2270 f. 714.676.5558 Report No: L051503004 Date: 5/20/2015

NVLAP LAB CODE 200927-0



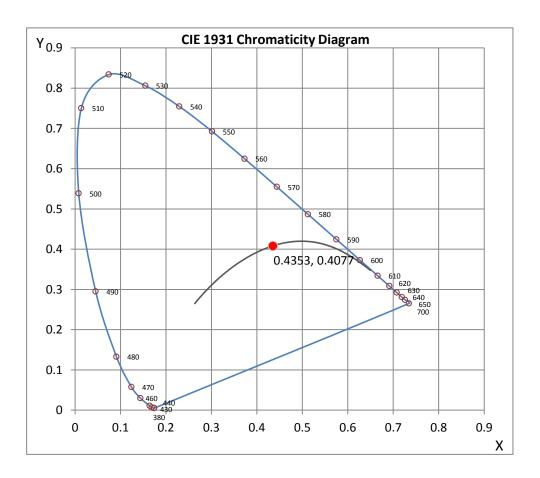
١	<b>Navelength</b>	W/m²nm	440	0.3488	510	0.3898	580	0.8862	650	0.6161	720	0.0916
	380	0.0010	450	0.4487	520	0.4771	590	0.9515	660	0.4984	730	0.0673
	390	0.0010	460	0.2500	530	0.5457	600	0.9884	670	0.3915	740	0.0489
	400	0.0024	470	0.1590	540	0.6057	610	0.9979	680	0.3026	750	0.0356
	410	0.0137	480	0.1358	550	0.6632	620	0.9309	690	0.2304	760	0.0254
	420	0.0625	490	0.1783	560	0.7294	630	0.8393	700	0.1722	770	0.0188
	430	0.1671	500	0.2797	570	0.7928	640	0.7334	710	0.1284	780	0.0138

#### **CRI & CCT**

Х	0.4353
у	0.4077
u'	0.2480
v'	0.5226
CRI	81.70
ССТ	3058
Duv	0.00167

#### **R Values**

R Values			
R1	80.18		
R2	87.23		
R3	93.57		
R4	81.69		
R5	79.26		
R6	83.03		
R7	85.64		
R8	62.83		
R9	11.12		
R10	70.00		
R11	80.26		
R12	64.79		
R13	81.33		
R14	95.82		



<sup>\*</sup>All Results in accordance to IESNA LM-79-2008: Approved Method for the Electrical and Photometric Testing of Solid-State Lighting.



Report No: L051503004

Date: 5/20/2015

NVLAP LAB CODE 200927-0

#### **Test Methods**

## **Photometric Measurements - Goniophotometer**

A Custom Light Laboratory Type C Rotating Mirror Goniophotometer was used to measure candelas(intensity) at each angle of distribution as defined by IESNA for the appropriate fixture type.

Ambient temperature is set to 25°C and is measured from the center of the fixture, within 1ft from the outside of the fixture. Temperature is maintained at 25°C throughout the testing process and the sample is stabilized for at least 30mins and longer as necessary for the sample to achieve stabilization.

Electrical measurements are measured using the listed equipment.

#### **Spectral Measurements - Integrating Sphere**

A Sensing Spectroradiometer SPR-3000, in conjunction with Light Laboratory 2 meter integrating sphere was used to measure chromaticity coordinates, correlated color temperature(CCT) and the color rendering index(CRI) for each sample.

Ambient temperature is set to 25°C and is measured from the center of the fixture, within 1ft from the outside of the fixture. Temperature is maintained at 25°C throughout the testing process and the sample is stabilized for at least 30mins and longer as necessary for the sample to achieve stabilization.

Electrical measurements are measured using the listed equipment.

#### Disclaimers:

This report must not be used by the customer to claim product certification, approval or endorsement by NVLAP, NIST or any agency of Federal Government.

Report Prepared by : Keyur Patel

Test Report Released by:

Test Report Reviewed by:

Jeff Ahn

**Engineering Manager** 

Steve Kang

**Quality Assurance** 

<sup>\*</sup>Attached are photometric data reports. Total number of pages: 8



8165 E. Kaiser Blvd. Anaheim, CA 92808 p. 714.282.2270

f. 714.676.5558

# **Photometric Test Report**

**IES FLOOD REPORT** 

PHOTOMETRIC FILENAME: L051503004.IES

## **DESCRIPTIVE INFORMATION (From Photometric File)**

IESNA:LM-63-2002

[TEST] L051503004

[TESTLAB] LIGHT LABORATORY, INC.

[ISSUEDATE] 5/20/2015

[MANUFAC] USTE, DBA VISTA PROFESSIONAL OUTDOOR LIGHTING

[LUMCAT] 3107-X-13-W-WF

[LUMINAIRE] 6"DIA. X 2-3/4"H. LED ACCENT

[MORE] CLEAR LENS [LAMPPOSITION] 0,0

[LAMPCAT] N/A

[OTHER] INDICATING THE CANDELA VALUES ARE ABSOLUTE AND

[MORE] SHOULD NOT BE FACTORED FOR DIFFERENT LAMP RATINGS.

[\_INPUT] 12VAC, 9.59W

LTEST PROCEDURE] IESNA:LM-79-08

Note: Candela values converted from Type-C to Type-B

## **CHARACTERISTICS**

NEMA Type	5 H x 5 V
Maximum Candela	1037
Maximum Candela Angle	-1H 0V
Horizontal Beam Angle (50%)	45.5
Vertical Beam Angle (50%)	45.5
Horizontal Field Angle (10%)	77.1
Vertical Field Angle (10%)	77.1

Lumens Per Lamp N.A. (absolute)
Total Lamp Lumens N.A. (absolute)

Beam Lumens 381 Beam Efficiency N.A. Field Lumens 632 Field Efficiency N.A. Spill Lumens 54 686 **Luminaire Lumens Total Efficiency** N.A. **Total Luminaire Watts** 9.59 **Ballast Factor** 1.00

# **IES FLOOD REPORT**

PHOTOMETRIC FILENAME: L051503004.IES

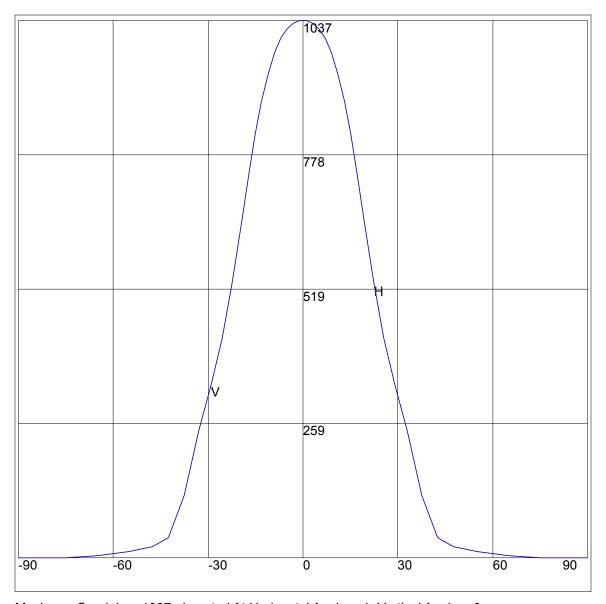
#### **AXIAL CANDELA**

DEG.	HOR.	DEG.	VERT.
90 85 75 65 42.5 37.5 33 29 25.5 17 15 13 10 -1 -3 -5 -7 -9 -13 -15 -17 -19.5 -17 -19.5 -17 -19.5 -17 -19.5 -17 -19.5 -17 -19.5 -17 -19.5 -17 -19.5 -1	0 0 0 4 12 22 39 121 245 334 424 528 647 745 819 882 935 975 1003 1021 1037 1037 1037 1037 1037 1039 1021 1003 975 935 882 819 745 647 745 882 875 975 1003 1021 1031 1021 1003 975 1003 975 1003 1021 1031 1021 1031 1021 1031 1031	90 85 75 65 57 42.5 37 29 25.5 11 9 7 5 3 1 0 -1 -1 3 -1 -7 -9 -1 13 -1 -7 -7 -7 -7 -7 -7 -7 -7 -7 -7 -7 -7 -7	0 0 0 12 22 39 121 245 334 424 528 647 745 819 882 935 975 1003 1021 1037 1037 1037 1037 1037 1037 1039 582 819 545 647 528 424 334 424 647 647 528 647 647 647 647 647 647 647 647 647 647

## **ZONAL LUMEN SUMMARY**

Zone	%
0-20	44.9
0-30	74
0-40	91.2
0-60	98.6
0-80	100
0-90	100
10-90	88.6
20-40	46.2
20-50	52.1
40-70	8.5
60-80	1.4
70-80	0.3
80-90	0
90-110	0
90-120	0
90-130	0
90-150	0
90-180	0
110-180	0
0-180	100

#### **AXIAL CANDELA DISPLAY**



Maximum Candela = 1037 Located At Horizontal Angle =-1, Vertical Angle = 0

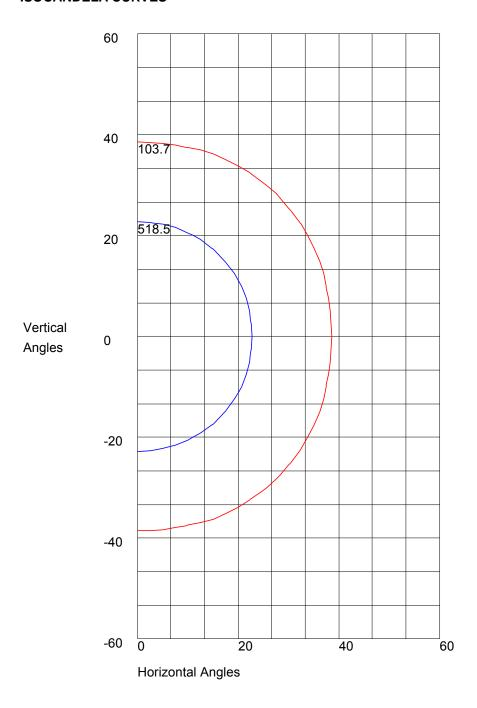
H - Horizontal Axial Candela

V - Vertical Axial Candela

# **IES FLOOD REPORT**

PHOTOMETRIC FILENAME: L051503004.IES

#### **ISOCANDELA CURVES**



Maximum Candela = 1037 Located At Horizontal Angle =-1, Vertical Angle = 0 50% Maximum Candela = 518.5 10% Maximum Candela = 103.7