
LIGHT LABORATORY INC. 8165 E Kaiser Blvd. Anaheim, CA 92808 p. 714.282.2270 f. 714.676.5558



Report No: L051503006

Report Prepared For:USTE, dba Vista Professional Outdoor Lighting1625 Surveyor Ave., Simi Valley CA 93063

## Model Number: 3107-X-9.5-W-SP

Test: Electrical and Photometric tests

Standards Used:Appropriate part or all test guidelines were used for test performed:IESNA LM79: 2008Approved Methods for Electrical and Photometric Measurements of Solid-State Lighting ProductsANSI NEMA ANSLG C78.377: 2008Specification of the Chromaticity of Solid State Lighting ProductsANSI C82.77:2002:Harmonic Emission Limits-Related Quality Requirements for Lighting Equipment

**Description of Sample:** Client submitted the sample. Catalog number is 3107-X-9.5-W-SP . Received in working and undamaged condition. No modifications were necessary.

Testing Condition: Fixture is tested with no special conditions.

Sample Arrival Date:	5/15/15		
Date of Tests:	5/19/15	-	5/19/15

**Seasoning of Sample:** No seasoning was performed in accordance with IESNA LM-79.

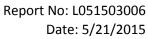
# **Equipment List**

-4			
Equipment Used	Model No	Stock No	<b>Calibration Due Date</b>
Chroma Programmable AC Source	61604	PS-AC02	
Yokogawa Digital Power Meter	WT210	MT-EL06-S1	11/10/15
Xitron Power Analysis System	2503AH	MT-EL01	10/20/15
BK Precision DC Power Supply	1747	PSDC-04	01/08/16
Fluke Digital Thermometer	52k/J	MT-TP02-GC	01/05/16
LLI Type C Goniophotometer System	RMG-C-MKII	CD-LL04-GC	
LLI 2M Sphere	2MR97	CD-SN03-S2	
LLI Spectroradiometer	SPR-3000	MT-SC01-S2	Before Use

\*All Results in accordance to IESNA LM-79-2008: Approved Method for the Electrical and Photometric Testing of Solid-State Lighting.

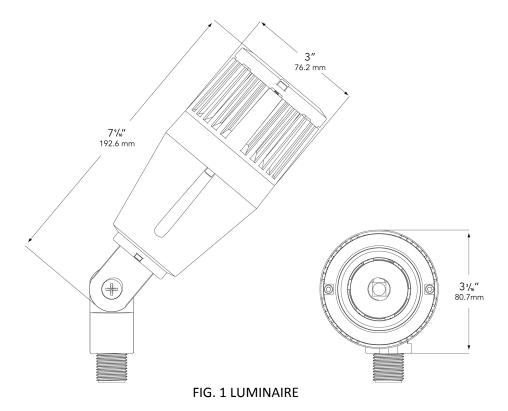


8165 E Kaiser Blvd. Anaheim, CA 92808 p. 714.282.2270 f. 714.676.5558



NVLAP LAB CODE 200927-0

Test Summary	
Manufacturer:	USTE, dba Vista Professional Outdoor I
Model Number:	3107-X-9.5-W-SP
Driver Model Number:	N/A
Total Lumens:	566.04
Input Voltage (VAC/60Hz):	12.00
Input Current (Amp):	0.76
Input Power (W):	7.42
Input Power Factor:	0.82
Current ATHD @ 12V(%):	35%
Current ATHD @ 277V(%):	N/A
Efficacy:	76
Color Rendering Index (CRI):	82
Correlated Color Temperature (K):	3050
Chromaticity Coordinate x:	0.4361
Chromaticity Coordinate y:	0.4084
Ambient Temperature (°C):	25.0
Stabilization Time (Hours):	0:50
Total Operating Time (Hours):	1:50
Off State Power(W):	0.00



\*All Results in accordance to IESNA LM-79-2008: Approved Method for the Electrical and Photometric Testing of Solid-State Lighting.

\*All Results in accordance to IESNA LM-79-2008: Approved Method for the Electrical and Photometric Testing of Solid-State Lighting.

0.1

380 0.2

0.3

0.4

0.5

0.6

0.7

0.8

0

0

0.9

Х

У	0.4084
u'	0.2482
v'	0.5229
CRI	81.50
ССТ	3050
Duv	0.00183
<b>R</b> Values	
R1	79.94
R2	87.19
R3	93.75
R4	81.43
R5	79.02
R6	82.99
R7	85.50
R8	62.32
R9	10.01
R10	69.95
R11	79.96
R12	64.31
R13	81.14

R14

95.94

**CRI & CCT** 

Х

0.4361

#### **CIE 1931 Chromaticity Diagram** Y<sub>0.9</sub> 0.8 530 540 510 0.7 550 \$60 0.6 570 500 0.5 580 590 0.4 0.4361, 0.4084 600 610 620 630 640 650 700 0.3 49( 0.2 480 0.1 470 **Q** 460

Percent Output 0.8 0.6 0.4 0.2 0.0 380 430 480 530 580 630 680 730 780 Wavelength(nm) W/m<sup>2</sup>nm 0.3336 Wavelength 440 0.3884 0.8879 650 0.0888 510 580 0.6107 720 0.0009 450 520 660 730 380 0.4583 0.4742 590 0.9534 0.4912 0.0649 530 670 740 390 0.0011 460 0.2487 0.5429 600 0.9898 0.3837 0.0471 400 470 750 0.0026 0.1594 540 0.6027 610 0.9963 680 0.2961 0.0341 410 0.0123 480 0.1338 550 620 0.9296 690 760 0.6607 0.2242 0.0245 420 0.0564 490 0.1769 560 0.7274 630 0.8397 700 0.1677 770 0.0180 430 0.1560 500 0.2782 570 0.7927 640 0.7315 710 0.1238 780 0.0132

**Spectral Power** 

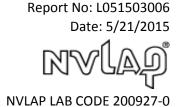
8165 E Kaiser Blvd. Anaheim, CA 92808 p. 714.282.2270 f. 714.676.5558

ABORATORY

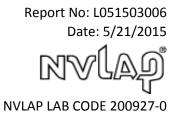
IGHT

NC.

1.0







#### **Test Methods**

#### **Photometric Measurements - Goniophotometer**

A Custom Light Laboratory Type C Rotating Mirror Goniophotometer was used to measure candelas(intensity) at each angle of distribution as defined by IESNA for the appropriate fixture type.

Ambient temperature is set to 25°C and is measured from the center of the fixture, within 1ft from the outside of the fixture. Temperature is maintained at 25°C throughout the testing process and the sample is stabilized for at least 30mins and longer as necessary for the sample to achieve stabilization.

Electrical measurements are measured using the listed equipment.

#### **Spectral Measurements - Integrating Sphere**

A Sensing Spectroradiometer SPR-3000, in conjunction with Light Laboratory 2 meter integrating sphere was used to measure chromaticity coordinates, correlated color temperature(CCT) and the color rendering index(CRI) for each sample.

Ambient temperature is set to 25°C and is measured from the center of the fixture, within 1ft from the outside of the fixture. Temperature is maintained at 25°C throughout the testing process and the sample is stabilized for at least 30mins and longer as necessary for the sample to achieve stabilization.

Electrical measurements are measured using the listed equipment.

Disclaimers:

This report must not be used by the customer to claim product certification, approval or endorsement by NVLAP, NIST or any agency of Federal Government.

Report Prepared by :

Keyur Patel

Test Report Released by:

UMP

\*Attached are photometric data reports. Total number of pages: 8

Jeff Ahn Engineering Manager

Test Report Reviewed by:

Steve Kang Quality Assurance

\*All Results in accordance to IESNA LM-79-2008: Approved Method for the Electrical and Photometric Testing of Solid-State Lighting.

LIGHT LABORATORY INC. 8165 E. Kaiser Blvd. Anaheim, CA 92808 p. 714.282.2270 f. 714.676.5558

# **Photometric Test Report**

## IES FLOOD REPORT PHOTOMETRIC FILENAME : L051503006.IES

# **DESCRIPTIVE INFORMATION (From Photometric File)**

IESNA:LM-63-2002 [TEST] L051503006 [TESTLAB] LIGHT LABORATORY, INC. [ISSUEDATE] 5/21/2015 [MANUFAC] USTE, DBA VISTA PROFESSIONAL OUTDOOR LIGHTING [LUMCAT] 3107-X-9.5-W-SP [LUMINAIRE] 6"DIA. X 2-3/4"H. LED ACCENT [MORE] CLEAR LENS [LAMPPOSITION] 0,0 [LAMPCAT] N/A [OTHER] INDICATING THE CANDELA VALUES ARE ABSOLUTE AND [MORE] SHOULD NOT BE FACTORED FOR DIFFERENT LAMP RATINGS. [INPUT] 12VAC, 7.42W [TEST PROCEDURE] IESNA:LM-79-08

Note: Candela values converted from Type-C to Type-B

## CHARACTERISTICS

## IES FLOOD REPORT PHOTOMETRIC FILENAME : L051503006.IES

### AXIAL CANDELA

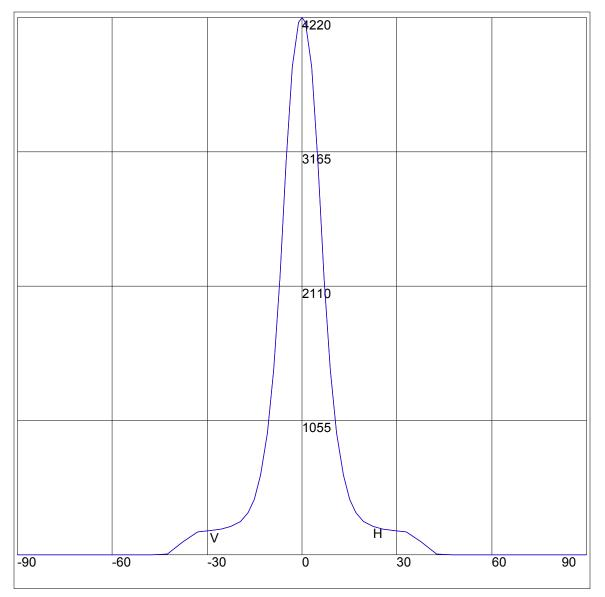
DEG.	HOR.	DEG.	VERT.
90 85 75 65 55 42.5 37.5 55 42.5 55 42.5 55 42.5 55 42.5 55 42.5 55 42.5 55 42.5 55 42.5 55 55 42.5 55 55 55 55 55 55 55 55 55	$\begin{array}{c} 0 \\ 0 \\ 0 \\ 1 \\ 5 \\ 5 \\ 6 \\ 108 \\ 181 \\ 192 \\ 206 \\ 225 \\ 266 \\ 334 \\ 436 \\ 625 \\ 958 \\ 1456 \\ 2171 \\ 3086 \\ 3832 \\ 4181 \\ 4220 \\ 4181 \\ 3832 \\ 3086 \\ 2171 \\ 1456 \\ 958 \\ 625 \\ 436 \\ 334 \\ 266 \\ 225 \\ 206 \\ 192 \\ 181 \\ 108 \\ 6 \\ 5 \\ 5 \\ 1 \\ 0 \\ 0 \\ 0 \\ 0 \\ 0 \\ \end{array}$	$\begin{array}{c} 90\\ 85\\ 75\\ 65\\ 55\\ 47.5\\ 42.5\\ 37.5\\ 329\\ 25.5\\ 17\\ 15\\ 13\\ 11\\ 9\\ 7\\ 5\\ 3\\ 1\\ 0\\ -1\\ -3\\ -5\\ -7\\ 9\\ -11\\ -13\\ -15\\ -17\\ -19.5\\ -25.5\\ -29\\ -33\\ -37.5\\ -47.5\\ -65\\ -75\\ -85\\ -90\\ \end{array}$	0 0 0 1 5 5 6 108 181 192 206 225 266 334 436 625 958 1456 2171 3086 2171 3086 2171 3086 2171 3086 2171 3086 2171 3086 2171 3086 2171 3086 2171 3086 2171 3086 2171 3086 2171 1456 958 436 55 436 225 206 2171 3086 2171 1456 958 625 436 225 206 2171 3086 2171 1456 958 625 436 225 206 2171 1456 958 625 436 225 206 192 181 108 65 5 108 0 0 0 0

### ZONAL LUMEN SUMMARY

Zone	%
Zone 0-20 0-30 0-40 0-60 0-80 0-90 10-90 20-40 20-50 40-70 60-80 70-80 80-90 90-110 90-120 90-130 90-150 90-180	% 63.9 80.2 94.9 99.4 100 64.2 31 34.9 5 0.6 0.1 0 0 0 0 0 0
110-180 0-180	0 100
• •	

# IES FLOOD REPORT PHOTOMETRIC FILENAME : L051503006.IES

# AXIAL CANDELA DISPLAY



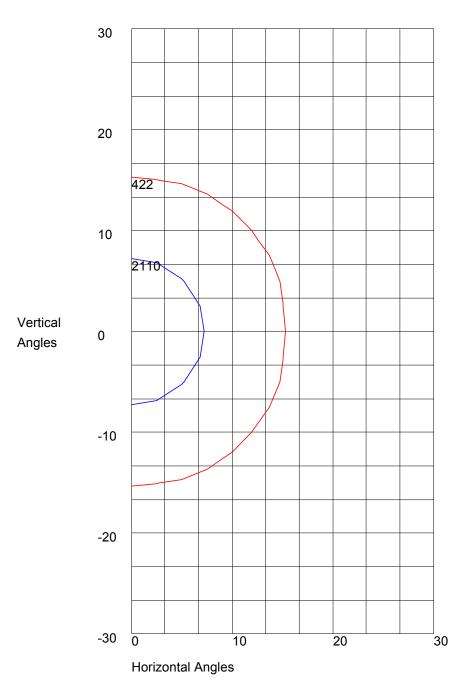
Maximum Candela = 4220 Located At Horizontal Angle = 0, Vertical Angle = 0

H - Horizontal Axial Candela

V - Vertical Axial Candela

# IES FLOOD REPORT PHOTOMETRIC FILENAME : L051503006.IES

# **ISOCANDELA CURVES**



Maximum Candela = 4220 Located At Horizontal Angle = 0, Vertical Angle = 0 50% Maximum Candela = 2110 10% Maximum Candela = 422

Photometric Toolbox Professional Edition - Copyright 2002-2011 by Lighting Analysts, Inc. Calculations based on published IES Methods and recommendations, values rounded for display purposes. Results derived from content of manufacturers photometric file.