

Report No: L051503007
Date: 5/21/2015

NVLAP LAB CODE 200927-0

Report No: L051503007

Report Prepared For: USTE, dba Vista Professional Outdoor Lighting

1625 Surveyor Ave., Simi Valley CA 93063

Model Number: 3106-X-9.5-W-MF

Test: Electrical and Photometric tests

Standards Used: Appropriate part or all test guidelines were used for test performed: *IESNA LM79: 2008* Approved Methods for Electrical and Photometric Measurements of Solid-State Lighting Products *ANSI NEMA ANSLG C78.377: 2008* Specification of the Chromaticity of Solid State Lighting Products *ANSI C82.77:2002:* Harmonic Emission Limits-Related Quality Requirements for Lighting Equipment

Description of Sample: Client submitted the sample. Catalog number is 3106-X-9.5-W-MF. Received in working

and undamaged condition. No modifications were necessary.

Testing Condition: Fixture is tested with no special conditions.

Sample Arrival Date: 5/15/15

Date of Tests: 5/20/15 - 5/21/15

Seasoning of Sample: No seasoning was performed in accordance with IESNA LM-79.

Equipment List

Equipment Used	Model No	Stock No	Calibration Due Date
Chroma Programmable AC Source	61604	PS-AC02	
Yokogawa Digital Power Meter	WT210	MT-EL06-S1	11/10/15
Xitron Power Analysis System	2503AH	MT-EL01	10/20/15
BK Precision DC Power Supply	1747	PSDC-04	01/08/16
Fluke Digital Thermometer	52k/J	MT-TP02-GC	01/05/16
LLI Type C Goniophotometer System	RMG-C-MKII	CD-LL04-GC	
LLI 2M Sphere	2MR97	CD-SN03-S2	
LLI Spectroradiometer	SPR-3000	MT-SC01-S2	Before Use

^{*}All Results in accordance to IESNA LM-79-2008: Approved Method for the Electrical and Photometric Testing of Solid-State Lighting.



8165 E Kaiser Blvd. Anaheim, CA 92808

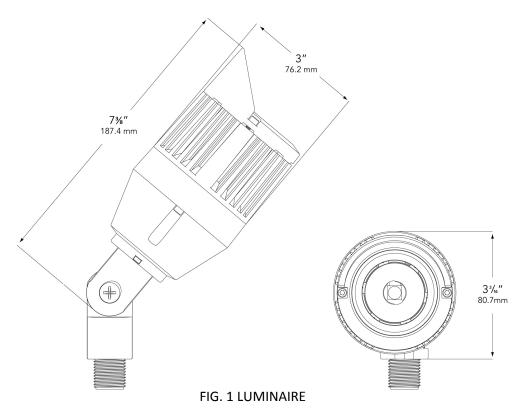
p. 714.282.2270

f. 714.676.5558

Report No: L051503007 Date: 5/21/2015

NVLAP LAB CODE 200927-0

Test Summary	
Manufacturer:	USTE, dba Vista Professional Outdoor I
Model Number:	3106-X-9.5-W-MF
Driver Model Number:	N/A
Total Lumens:	487.16
Input Voltage (VAC/60Hz):	12.00
Input Current (Amp):	0.76
Input Power (W):	7.44
Input Power Factor:	0.82
Current ATHD @ 12V(%):	36%
Current ATHD @ 277V(%):	N/A
Efficacy:	65
Color Rendering Index (CRI):	82
Correlated Color Temperature (K):	3051
Chromaticity Coordinate x:	0.4360
Chromaticity Coordinate y:	0.4085
Ambient Temperature (°C):	25.0
Stabilization Time (Hours):	0:35
Total Operating Time (Hours):	1:50
Off State Power(W):	0.00



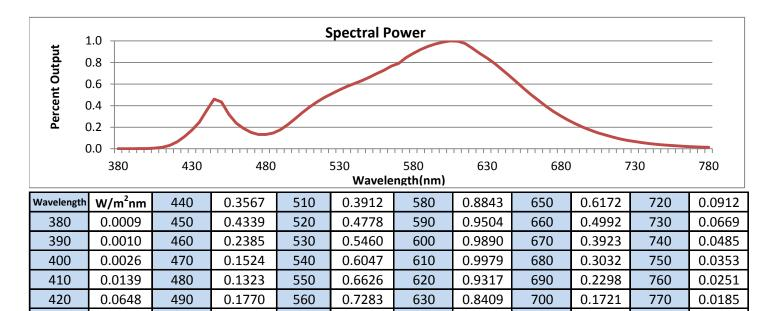
^{*}All Results in accordance to IESNA LM-79-2008: Approved Method for the Electrical and Photometric Testing of Solid-State Lighting.



8165 E Kaiser Blvd. Anaheim, CA 92808 p. 714.282.2270 f. 714.676.5558

Report No: L051503007 Date: 5/21/2015

NVLAP LAB CODE 200927-0



CRI & CCT

430

х	0.4360
У	0.4085
u'	0.2481
ν'	0.5230
CRI	81.70
ССТ	3051
Duv	0.00189

0.1729

500

0.2799

570

0.7911

640

0.7348

710

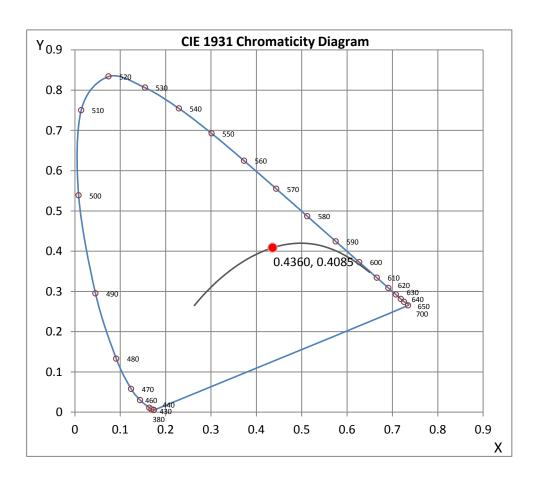
0.1277

780

0.0137

R Values

R values	
R1	80.20
R2	87.12
R3	93.43
R4	81.85
R5	79.29
R6	82.94
R7	85.70
R8	62.91
R9	11.18
R10	69.80
R11	80.54
R12	64.90
R13	81.29
R14	95.74



^{*}All Results in accordance to IESNA LM-79-2008: Approved Method for the Electrical and Photometric Testing of Solid-State Lighting.



Report No: L051503007
Date: 5/21/2015

NVLAP LAB CODE 200927-0

Test Methods

Photometric Measurements - Goniophotometer

A Custom Light Laboratory Type C Rotating Mirror Goniophotometer was used to measure candelas(intensity) at each angle of distribution as defined by IESNA for the appropriate fixture type.

Ambient temperature is set to 25°C and is measured from the center of the fixture, within 1ft from the outside of the fixture. Temperature is maintained at 25°C throughout the testing process and the sample is stabilized for at least 30mins and longer as necessary for the sample to achieve stabilization.

Electrical measurements are measured using the listed equipment.

Spectral Measurements - Integrating Sphere

A Sensing Spectroradiometer SPR-3000, in conjunction with Light Laboratory 2 meter integrating sphere was used to measure chromaticity coordinates, correlated color temperature(CCT) and the color rendering index(CRI) for each sample.

Ambient temperature is set to 25°C and is measured from the center of the fixture, within 1ft from the outside of the fixture. Temperature is maintained at 25°C throughout the testing process and the sample is stabilized for at least 30mins and longer as necessary for the sample to achieve stabilization.

Electrical measurements are measured using the listed equipment.

Disclaimers:

This report must not be used by the customer to claim product certification, approval or endorsement by NVLAP, NIST or any agency of Federal Government.

Report Prepared by : Keyur Patel

Test Report Released by:

Test Report Reviewed by:

Jeff Ahn

Engineering Manager

Steve Kang

Quality Assurance

^{*}Attached are photometric data reports. Total number of pages: 8



8165 E. Kaiser Blvd. Anaheim, CA 92808

p. 714.282.2270 f. 714.676.5558

Photometric Test Report

IES FLOOD REPORT

PHOTOMETRIC FILENAME: L051503007.IES

DESCRIPTIVE INFORMATION (From Photometric File)

IESNA:LM-63-2002

[TEST] L051503007

[TESTLAB] LIGHT LABORATORY, INC.

[ISSUEDATE] 5/21/2015

[MANUFAC] ÚSTE, DBA VISTA PROFESSIONAL OUTDOOR LIGHTING

[LUMCAT] 3106-X-9.5-W-MF

[LUMINAIRE] 6"DIA. X 2-3/4"H. LED ACCENT

[MORE] CLEAR LENS

[LAMPPOSITION] 0,0

[LAMPCAT] N/A

[OTHER] INDICATING THE CANDELA VALUES ARE ABSOLUTE AND

[MORE] SHOULD NOT BE FACTORED FOR DIFFERENT LAMP RATINGS.

[_INPUT] 12VAC, 7.44W

LTEST PROCEDURE] IESNA:LM-79-08

Note: Candela values converted from Type-C to Type-B

CHARACTERISTICS

NEMA Type	5 H x 5 V
Maximum Candela	1111
Maximum Candela Angle	0H 0V
Horizontal Beam Angle (50%)	30.9
Vertical Beam Angle (50%)	30.9
Horizontal Field Angle (10%)	71.1
Vertical Field Angle (10%)	71.1

Lumens Per Lamp N.A. (absolute)
Total Lamp Lumens N.A. (absolute)

Beam Lumens 177 Beam Efficiency N.A. Field Lumens 421 Field Efficiency N.A. Spill Lumens 67 **Luminaire Lumens** 487 **Total Efficiency** N.A. **Total Luminaire Watts** 7.44 **Ballast Factor** 1.00

IES FLOOD REPORT

PHOTOMETRIC FILENAME: L051503007.IES

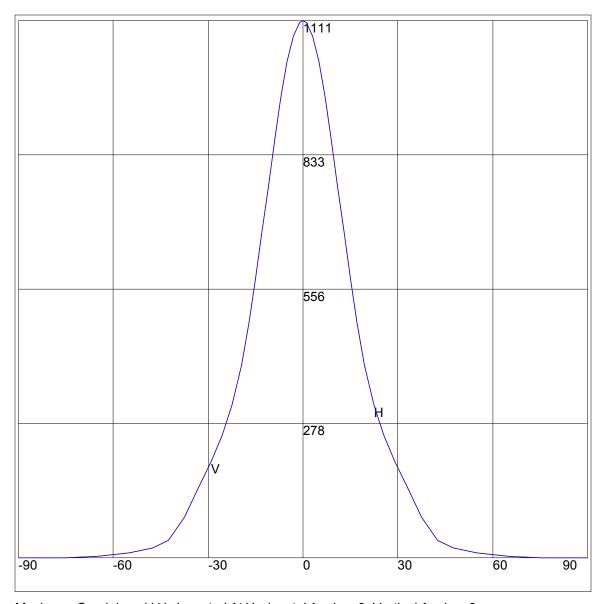
AXIAL CANDELA

DEG.	HOR.	DEG.	VERT.
90 85 75 65 547.5 33 29 25.5 17 15 11 9 7 5 3 1 0 -1 -3 -5 -7 -9 -13 -15 -17 -19.5 -25.5 -25.5 -25.5 -25.5 -25.5 -25.5 -25.5 -25.5 -25.5 -25.5 -25.5 -25.5 -25.5 -25.5 -25.5 -25.5 -25.5 -25.5 -25.5 -25.5 -25.5 -25.5 -25.5 -25.5 -25.5 -25.5 -25.5 -25.5 -25.5 -25.5 -25.5 -25.5 -25.5 -25.5 -25.5 -25.5 -25.5 -25.5 -25.5 -25.5 -25.5 -25.5 -25.5 -25.5 -25.5 -25.5 -25.5 -25.5 -25.5 -25.5 -25.5 -25.5 -25.5 -25.5 -25.5 -25.5 -25.5 -25.5 -25.5 -25.5 -25.5 -25.5 -25.5 -25.5 -25.5 -25.5 -25.5 -25.5 -25.5 -25.5 -25.5 -25.5 -25.5 -25.5 -25.5 -25.5 -25.5 -25.5 -25.5 -25.5 -25.5 -25.5 -25.5 -25.5 -25.5 -25.5 -25.5 -25.5 -25.5 -25.5 -25.5 -25.5 -25.5 -25.5 -25.5 -25.5 -25.5 -25.5 -25.5 -25.5 -25.5 -25.5 -25.5 -25.5 -25.5 -25.5 -25.5 -25.5 -25.5 -25.5 -25.5 -25.5 -25.5 -25.5 -25.5 -25.5 -25.5 -25.5 -25.5 -25.5 -25.5 -25.5 -25.5 -25.5 -25.5 -25.5 -25.5 -25.5 -25.5 -25.5 -25.5 -25.5 -25.5 -25.5 -25.5 -25.5 -25.5 -25.5 -25.5 -25.5 -25.5 -25.5 -25.5 -25.5 -25.5 -25.5 -25.5 -25.5 -25.5 -25.5 -25.5 -25.5 -25.5 -25.5 -25.5 -25.5 -25.5 -25.5 -25.5 -25.5 -25.5 -25.5 -25.5 -25.5 -25.5 -25.5 -25.5 -25.5 -25.5 -25.5 -25.5 -25.5 -25.5 -25.5 -25.5 -25.5 -25.5 -25.5 -25.5 -25.5 -25.5 -25.5 -25.5 -25.5 -25.5 -25.5 -25.5 -25.5 -25.5 -25.5 -25.5 -25.5 -25.5 -25.5 -25.5 -25.5 -25.5 -25.5 -25.5 -25.5 -25.5 -25.5 -25.5 -25.5 -25.5 -25.5 -25.5 -25.5 -25.5 -25.5 -25.5 -25.5 -25.5 -25.5 -25.5 -25.5 -25.5 -25.5 -25.5 -25.5 -25.5 -25.5 -25.5 -25.5 -25.5 -25.5 -25.5 -25.5 -25.5 -25.5 -25.5 -25.5 -25.5 -25.5 -25.5 -25.5 -25.5 -25.5 -25.5 -25.5 -25.5 -25.5 -25.5 -25.5 -25.5 -25.5 -25.5 -25.5 -25.5 -25.5 -25.5 -25.5 -25.5 -25.5 -25.5 -25.5 -25.5 -25.5 -25.5 -25.5 -25.5 -25.5 -25.5 -25.5 -25.5 -25.5 -25.5 -25.5 -25.5 -25.5 -25.5 -25.5 -25.5 -25.5 -25.5 -25.5 -25.5 -25.5 -25.5 -25.5 -25.5 -25.5 -25.5 -25.5 -25.5 -25.5 -25.5 -25.5 -25.5 -25.5 -25.5 -25.5 -25.5 -25.5 -25.5 -25.5 -25.5 -25.5 -25.5 -25.5 -25.5 -25.5 -25.5 -25.5 -25.5 -25.5 -25.5 -25.5 -25.5 -25.5 -25.5 -25.5 -25.5 -25.5 -25.5 -25.5 -25.5 -25.5 -25.5 -25.5 -25.5 -25.5 -25.5 -25.5 -25.5 -25.5 -25.5 -	0 0 0 4 11 21 37 84 147 200 254 315 399 489 575 669 768 864 954 1027 1078 1106 1111 1106 1078 1027 954 864 768 669 575 489 399 315 254 315 399 315 489 310 310 310 310 310 310 310 310 310 310	90 85 75 65 54 7.5 42.5 33 29 25.5 19 7 53 10 -1 -3 -5 -7 -9 -13 -15 -17 -19.5 -15 -17 -19.5 -17 -19.5 -17 -19.5 -17 -17 -19.5 -17 -19.5 -19.5 -19.5 -19.5 -19.5 -19.5 -19.5 -19.5 -19.5 -19.5 -19.5 -19.5 -19.5 -19.5 -19.5 -19.5 -19.5 -19.5 -19.5 -19.5 -19.5 -19.5 -19.5 -19.5 -19.5 -19.5 -19.5 -19.5 -19.5 -19.5 -19.5 -19.5 -19.5 -19.5 -19.5 -19.5 -19.5 -19.5 -19.5 -19.5 -19.5 -19.5 -19.5 -19.5 -19.5 -19.5 -19.5 -19.5 -19.5 -19.5 -19.5 -19.5 -19.5 -19.5 -19.5 -19.5 -19.5 -19.5 -19.5 -19.5 -19.5 -19.5 -19.5 -19.5 -19.5 -19.5 -19.5 -19.5 -19.5 -19.5 -19.5 -19.5 -19.5 -19.5 -19.5 -19.5 -19.5 -19.5 -19.5 -19.5 -19.5 -19.5 -19.5 -19.5 -19.5 -19.5 -19.5 -19.5 -19.5 -19.5 -19.5 -19.5 -19.5 -19.5 -19.5 -19.5 -19.5 -19.5 -19.5 -19.5 -19.5 -19.5 -19.5 -19.5 -19.5 -19.5 -19.5 -19.5 -19.5 -19.5 -19.5 -19.5 -19.5 -19.5 -19.5 -19.5 -19.5 -19.5 -19.5 -19.5 -19.5 -19.5 -19.5 -19.5 -19.5 -19.5 -19.5 -19.5 -19.5 -19.5 -19.5 -19.5 -19.5 -19.5 -19.5 -19.5 -19.5 -19.5 -19.5 -19.5 -19.5 -19.5 -19.5 -19.5 -19.5 -19.5 -19.5 -19.5 -19.5 -19.5 -19.5 -19.5 -19.5 -19.5 -19.5 -19.5 -19.5 -19.5 -19.5 -19.5 -19.5 -19.5 -19.5 -19.5 -19.5 -19.5 -19.5 -19.5 -19.5 -19.5 -19.5 -19.5 -19.5 -19.5 -19.5 -19.5 -19.5 -19.5 -19.5 -19.5 -19.5 -19.5 -19.5 -19.5 -19.5 -19.5 -19.5 -19.5 -19.5 -19.5 -19.5 -19.5 -19.5 -19.5 -19.5 -19.5 -19.5 -19.5 -19.5 -19.5 -19.5 -19.5 -19.5 -19.5 -19.5 -19.5 -19.5 -19.5 -19.5 -19.5 -19.5 -19.5 -19.5 -19.5 -19.5 -19.5 -19.5 -19.5 -19.5 -19.5 -19.5 -19.5 -19.5 -19.5 -19.5 -19.5 -19.5 -19.5 -19.5 -19.5 -19.5 -19.5 -19.5 -19.5 -19.5 -19.5 -19.5 -19.5 -19.5 -19.5 -19.5 -19.5 -19.5 -19.5 -19.5 -19.5 -19.5 -19.5 -19.5 -19.5 -19.5 -19.5 -19.5 -19.5 -19.5 -19.5 -19.5 -19.5 -19.5 -19.5 -19.5 -19.5 -19.5 -19.5 -19.5 -19.5 -19.5 -19.5 -19.5 -19.5 -19.5 -19.5 -19.5 -19.5 -19.5 -19.5 -19.5 -19.5 -19.5 -19.5 -19.5 -19.5 -19.5 -19.5 -19.5 -19.5 -19.5 -19.5 -19.5 -19.5 -19.5 -19.5 -19.5 -19.5 -19.5 -19.5 -19.5 -19.5 -19.5 -19.5 -19.5 -19.5 -19.5 -19.5 -19.5 -19.5 -19.5 -19.5 -19.5 -19.5 -19.5 -19.5 -19.5 -19.5 -19.5 -19.5 -19.5 -19.5 -19.5 -	0 0 0 1 1 1 2 1 3 7 8 4 1 4 7 2 5 4 8 3 1 5 7 6 6 8 6 4 9 5 4 8 6 4 9 5 4 8 6 4 9 5 7 6 8 6 8 6 9 1 1 1 1 1 1 1 1 1 1 1 1 1 1 1 1 1 1

ZONAL LUMEN SUMMARY

Zone	%
0-20	49.9
0-30	74.5
0-40	89.3
0-60	98.1
0-80	100
0-90	100
10-90	84.4
20-40	39.4
20-50	46.1
40-70	10.2
60-80	1.9
70-80	0.4
80-90	0
90-110	0
90-120	0
90-130	0
90-150	0
90-180	0
110-180	0
0-180	100

AXIAL CANDELA DISPLAY



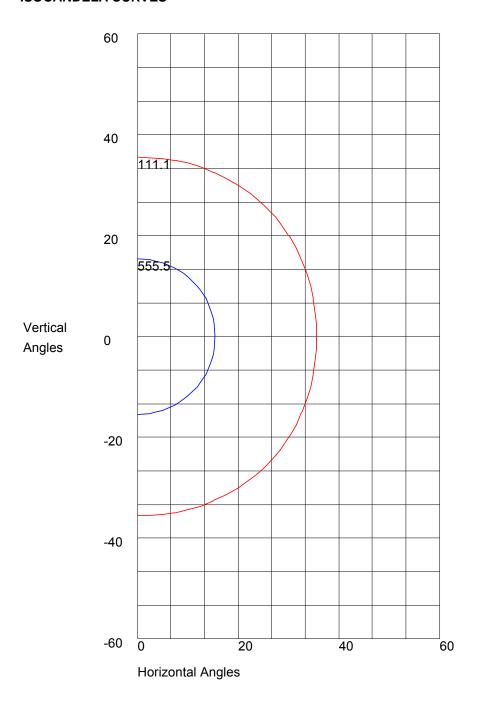
Maximum Candela = 1111 L ocated At Horizontal Angle = 0, Vertical Angle = 0 H - Horizontal Axial Candela

V - Vertical Axial Candela

IES FLOOD REPORT

PHOTOMETRIC FILENAME: L051503007.IES

ISOCANDELA CURVES



Maximum Candela = 1111 L ocated At Horizontal Angle = 0, Vertical Angle = 0 50% Maximum Candela = 555.5 10% Maximum Candela = 111.1